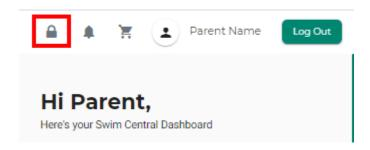
How To Purchase A Membership

To become a member of a club/organisation, participants will need to purchase a membership product with that club/organisation in Swim Central.

STEP 1.

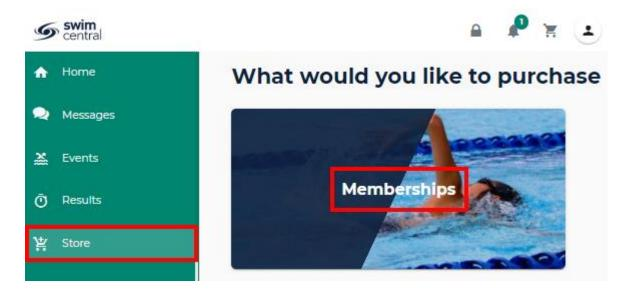
Login to Swim Central and select the padlock at the top right corner and enter your 'PIN'



NB. If you are an individual not attached to a family group purchasing for yourself you will not require a pin

STEP 2.

From the menu options select Store, Select Memberships



STEP 3.

Search for your club by club/organisation, postcode or suburb

Select the member who you are purchasing a membership for

Select the member

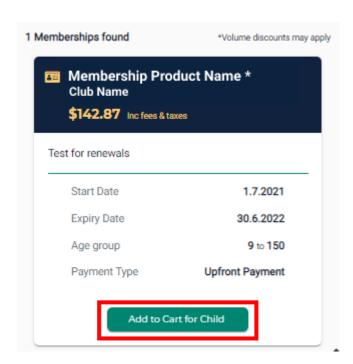


STEP 4.

A list of available memberships for which they meet the age criteria will display.

Select the appropriate membership by selecting 'Add to Cart for *John*' at the bottom of the product tile

Please note that membership filtering for age is based on the age of the member on the membership start date.



Continue to add memberships to your cart by selecting the member and then finding the appropriate membership then adding to cart as required.

STEP 5.

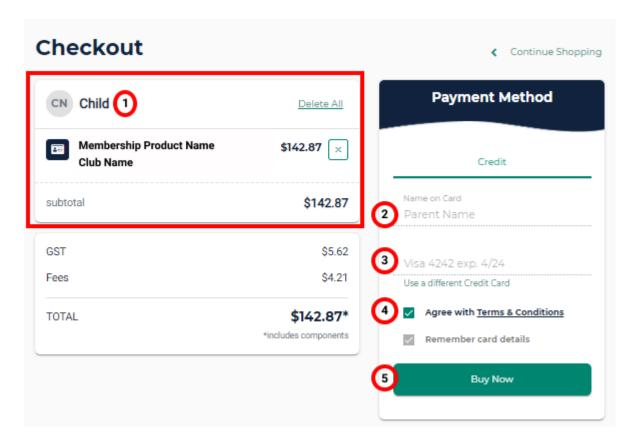
Once all memberships have been added to your cart

Select Shopping Trolley at the tope of the page



At the Checkout

- 1. Confirm all details are correct and assigned to the correct name
- 2. Enter name on credit card
- 3. Enter card number, expiry date and CVC
- 4. Read and agree with Terms and Conditions
- 5. Select 'Buy Now'



A screen saying 'Thank you for your purchase' shows with a summary of your purchases and a confirmation email will be sent to your registered email address.

